

THE SIMULATION SOFTWARE PREFERRED BY POWER ELECTRONICS ENGINEERS

### **Electrical circuits**

- Ideal Switches
- Electric Machines
- ▶ plexim.com/plecs/electrical

#### **Controls**

- PWM-Generators
- ▶ plexim.com/plecs/control

#### **Thermal**

- Loss Look-up Tables
- Heat Sink Concept
- Thermal Networks
- ▶ plexim.com/plecs/thermal

# Magnetics

- · Complex Geometric Struc-
- Saturation
- Hysteresis
- ▶ plexim.com/plecs/magnetic

#### Mechanical

- · Translational / Rotational
- Non-Idealities
- Torsional Stiffness
- ▶ plexim.com/plecs/

#### Tools

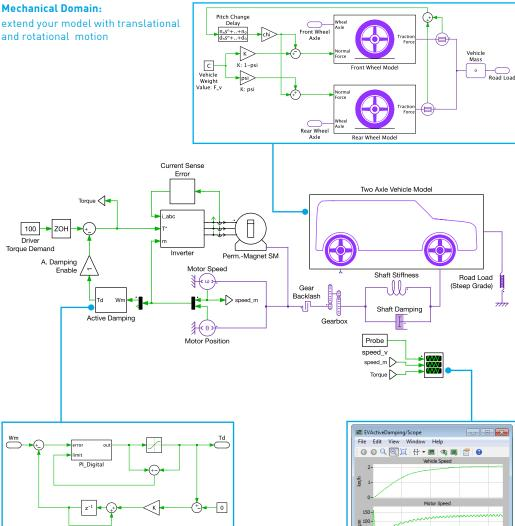
- Steady-State
- Frequency Response
- Fourier Analysis
- ▶ plexim.com/plecs/tools

# **AUTOMOTIVE**

# **Electric Vehicle with Active Damping**

This PLECS library model demonstrates a two-axle electric vehicle with a complete electric drive system and controls. The effects of measurement error and mechanical resonance on the performance of the vehicle can be observed, highlighting the benefits of the PLECS mechanical domain.

and rotational motion



# **Control Domain:**

implement and verify your control design

PLECS Scope: display and analyze your

MATLAB®/Simulink®, and PLECS Standalone, a completely independent product.

simulation results PLECS® is the tool of choice for high-speed simulations of power electronic systems. It is available in two editions: PLECS Blockset for seamless integration with





THE SIMULATION SOFTWARE PREFERRED BY POWER ELECTRONICS ENGINEERS

#### Trial license

Get a free trial license valid for 30 days!

▶ plexim.com/trial

#### **Seminars**

Participate and learn all aspects of the PLECS simulation software.

▶ plexim.com/events/ seminars

#### **Training**

Become an expert with training at your company. Contact us

▶ info@plexim.com

### Services and support

Benefit from the expertise of our engineers.

▶ plexim.com/support

#### Store

Find our current price list at

▶ plexim.com/store

#### **Conferences**

Meet us at conferences worldwide.

▶ plexim.com/events

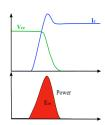
#### Contact


For inquiries please contact us.

▶ plexim.com/company/ contact

# Fast and efficient simulation

PLECS uses ideal component models where possible to simplify switching transitions and allow large simulation steps. At the circuit and system level this results in fast and efficient simulation, since only the details affecting the circuit response are modeled. Simulation of thermal losses during ideal switching is enabled by means of thermal look-up tables.

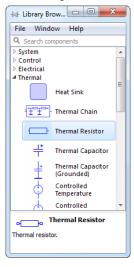




# Comprehensive library

The PLECS library comprises essentially all components used for power electronic systems. Continuous and discrete signal

processing blocks let you create almost any analog or digital control. In addition to a range of standard electrical components, the library offers specialized elements for power electronics. Ideal and non-ideal semiconductor switches are included as well as customizable converter, machine and transformer models.



## C-Code and simulation scripts

Simulation scripts allow you to automate simulations and pre- or post-process the results. Custom functionality can be implemented in the C-Script block using the C programming language. The code is compiled internally in PLECS, making the use of additional development tools unnecessary.

# **Analysis tools**

PLECS offers a steady-state analysis tool to rapidly calculate the steady state of a switched power electronic system. It is particularly useful for electro-thermal systems containing transient processes with time constants differing by orders of magnitude. The AC Sweep and Impulse Response Analysis tools calculate the small-signal transfer function and loop gain of a system. This allows you to easily check the gain and phase margins of a specific controller design.

# **PLECS Scope**

The PLECS Scope is a convenient tool for viewing and analyzing simulation results. It is also used to easily customize data for reporting purposes. The PLECS Scope can be placed in a Simulink model or in a PLECS schematic. The main features of the PLECS Scope are:

- ► View handling: Zoom (square, vertical, horizontal), view history, save view.
- Nesults overlay: Show results from different simulations in the same scope and store them to a file for future sessions.
- ▶ Data cursors: Read out data points from individual signals and apply functions to the data set (e.g. THD, RMS, Min, Max...).
- ► Curve properties: Edit color and line styles by defining palettes or directly editing individual curves.
- ▶ Data export: Print the current view directly from the scope or export it to a bitmap or PDF file to include it in a report.
- ► Fourier analysis: Display the Fourier spectrum of datasets with a click of a button.



